SAUSALITO MARIN CITY SCHOOL DISTRICT

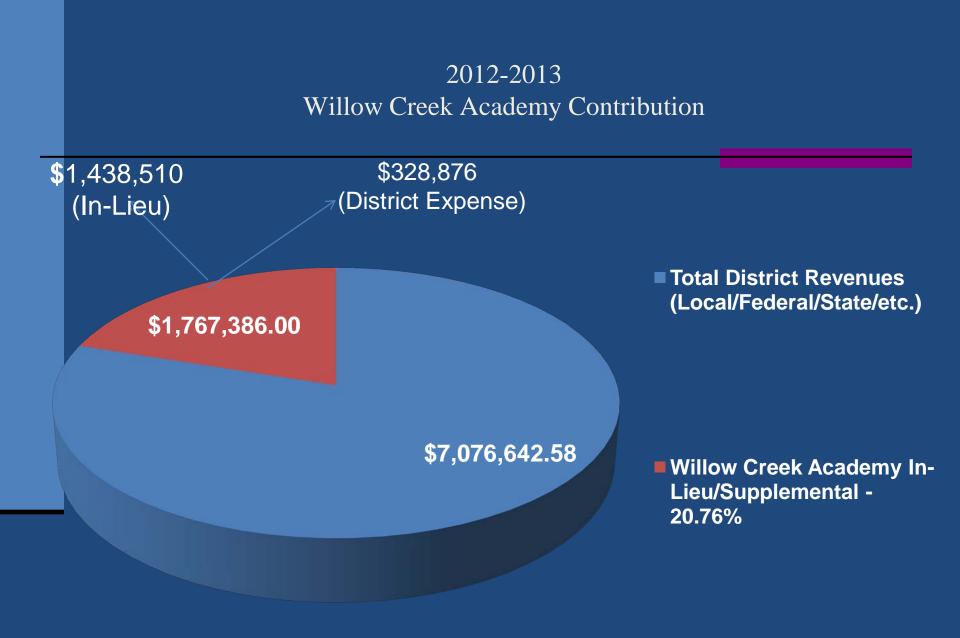
Unaudited Actuals Financial Reporting 2012-2013

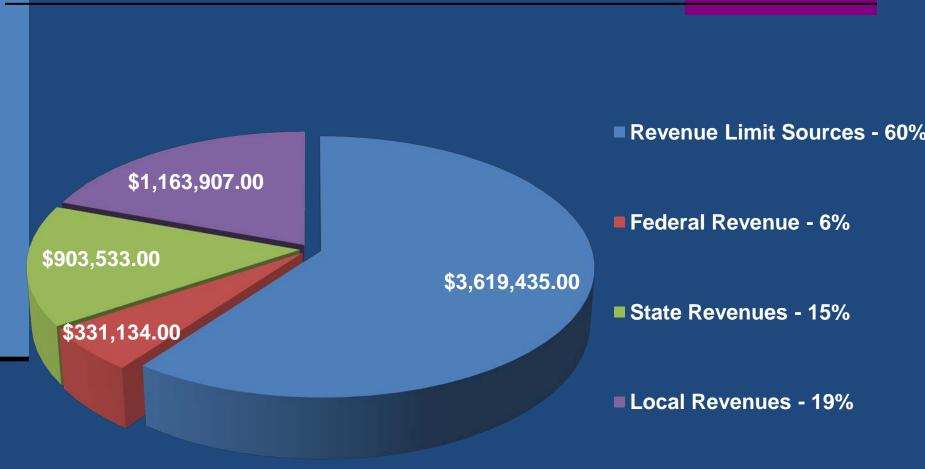
General Fund "Actual" 2012-2013 Year-End Totals

Unrestricted		Restricted	
Revenue	\$4,462,698	Revenue	\$1,555,311
Less		Less	
Expense	<u>\$2,923,669</u>	Expense	<u>\$2,629,365</u>

Net: (Before contributions to restricted) Incr. (Decr.) \$1,539,029 Net: (Before contributions from unrestricted) Incr. (Decr.) (\$1,074,054)

Ending Fund Balance Note: Combination of General Fund (01) & Special Reserve Fund (17) \$1,514,865.81 (Before Reserves) Ending Fund Balance \$ 169,498.96





Revenue Limit Sources/Property Tax \$ 3,619,434.25 Unrestricted = \$ 3,586,309.44 (Property Tax) Property Taxes = \$ 3,384,823 Property Tax/Rev. Limit Total Revenues Total Property Taxes \$ 4,823,333 Transfer of Charter In-Lieu \$ - 1,438,510 3.384,823 \$ EPA (Ed. Protection Acct.) = \$ 27,468 State Aid = \$ 174,018 Restricted = \$ 33,124.81 (Special Ed.)

Federal Revenues:

- \$ 331,133.89
- Unrestricted = \$ 17,427.89
 - Federal Impact Aid
- Restricted = \$ 313,706.00
 - Special Ed. = \$ 85,987
 Title I NCLB = \$ 199,139
 Title II Teacher Quality = \$ 25,029
 Title III Immigrant Ed. = \$ 3,551

Other State Revenues

Unrestricted	= \$ 559,50	0.39
CSR	=	\$ 49,480
Lottery	=	\$ 13,466
Mandated	=	\$36
TIG/Flexed Cate	egorical =	\$ 496,517

Restricted = \$ 344,033.58

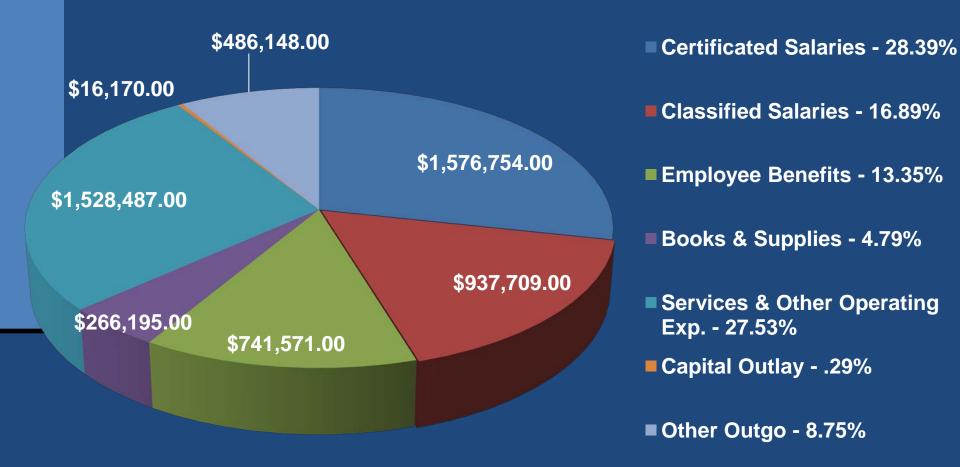
EIA	= \$ 174,417
Lottery	= \$ 3,413
ASES	= \$ 139,050
Other State	= \$ 27,141

\$ 903,533.97

Other Local Revenue	\$ 1,163,906.61
Unrestricted = \$	299,459.92
Leases and Rentals	= \$ 81,125
CAM (Community A)	ction Marin), Robin's Nest, facility use, etc.
Interest	= \$ 1,298
All Other Fees & Contract	cts = \$ 167,498
WCA Fees/insurance Services w/Bolinas-	e/property and liability, Shared Services of Business Stinson USD
Restricted = \$	864,446.69
MCOE ~ SELPA (Special)	Ed.) = \$ 201,372
Other Local Revenue	= \$ 712,613

*Other Local includes restricted monies and other monies received throughout the year after budget adoption. Funds are from donations and grants like: the Garden -Millagro Foundation, and Marin Community Foundation (majority). The District has several grants with the Marin Community Foundation (MCF) : Arts (\$106,000, Transforming Schools Grant (\$388,000), and the Pre-K to 3 Grant (\$121,390),

2012-2013 General Fund Expenditure Summary - \$5,553,034



Other Funds "Actual" 2012-2013 Year-End Totals

Cafeteria Fund ~ 13 Revenue \$83,020.87 Federal = \$77,699.94 State = \$ 5,349.85

Less Expenses <u>\$157,419.23</u>

Deferred Maintenance Fund ~ 14		
Revenue:	\$ 238.99	
Less		
Expenses	<u>\$ 10,705.00</u>	

Net: Incr. (Decr.)(\$74,398.36) District Contribution = \$60,158.85 Ending Balance

\$8,797.64

Net: Incr. (Decr.) (\$10,466.01)

> Ending Balance \$271,314.42

Ending Fund Balances All Funds = \$1,513,865.81

Summary of Ending Fund Balances Assignments

Assignments = \$1,000.00

Revolving Cash = \$ 1,000

Restricted = \$169,498.96

- Lottery = \$ 1,652.66
- Special Ed. = \$13,417.00
- EIA = \$82,918.69
- Other; Grants = \$71,510.61

Commitments = \$ 555,303.42

- Reserve = \$555,303.42
 - Board Approved Reserve for Economic Uncertainties 10%