SAUSALITO MARIN CITY SCHOOL DISTRICT

Unaudited Actuals Financial Reporting 2010-11

General Fund "Actual" 10-11 Year-End Totals

Unrestricted

Restricted

Revenue

Expense

\$4,619,313

Revenue

\$1,900,689

Less

\$3,374,659

Expense

Less

\$2,970,913

Net: (Before contributions to restricted)

Incr. (Decr.) \$ 1,244,654

Net: (Before contributions from unrestricted)

Incr. (Decr.) (\$1,070,223)

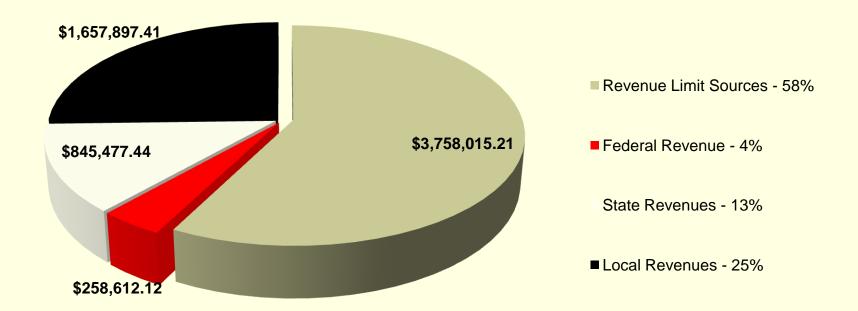
Ending Fund Balance \$1,106,796.89

(Before Reserves)

Ending Fund Balance

\$ 227,310

2010-11 General Fund Revenue Summary - \$6,520,002



2010-11 General Fund Revenue Summary - \$6,520,002

Revenue Limit Sources/Property Tax \$ 3,758,015

```
• Unrestricted = $ 3,737,731
```

Property Taxes

Restricted = \$ 20,284

Special Ed.

Federal Revenues:

```
$ 258,612
```

- Unrestricted = \$ 28,244
 - Maintenance & Operations
- Restricted = \$ 230,369

Special Ed., NCLB, Title I,II,III

Other State Revenues

\$ 845,477

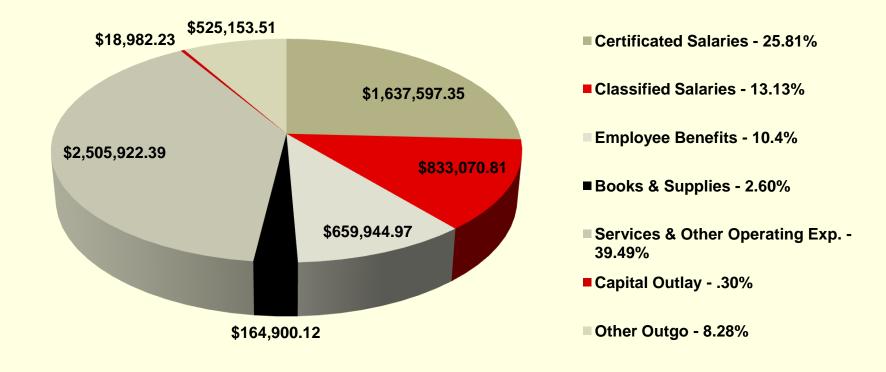
- Unrestricted = \$ 640.971
 - Special Ed., CSR, Mandates, Lottery
- Restricted = \$ 204,507
 EIA, Lottery
- Other Local Revenue \$ 1,657,897
 - Unrestricted = \$ 212,367
 - Restricted = \$ 1,445530

Local Revenue (w/o Property Tax)

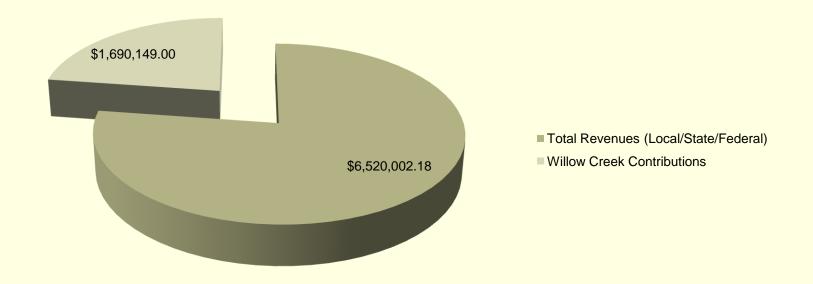
Leases and Rentals	\$	29,345
 CAM (Community Action Marin) ~ Non-Profit 		
 Corstone ~ Non-Profit 		
BACR		
MCOE ~ SELPA	\$	173,210
Interest	\$	4,417
All Other Fees & Contracts	\$	97,898
 WCA: counseling services, insurance/property and liability 		
*Other Local Revenue	\$ 1	.353.027

*Other includes restricted monies and other monies received throughout the year after budget adoption. Funds are from donations, the Millagro Foundation, and Marin Community Foundation (majority). The Marin Community Foundation (MCF) has several grants: Arts, Transforming Schools Grant, and the Pre-K to 3 Grant,

2010-11 General Fund Expenditure Summary - \$6,34<u>5,571</u>



2010-11 Willow Creek Academy Contribution



Other Funds "Actual" 10-11 Year-End Totals

Cafeteria Fund ~ 13

Revenue \$97,300.82

Federal = \$90,096.56

= \$ 7,334.57 State

Less

Expenses \$148,958.03

Net:

Incr. (Decr.)(\$51,657.21)

District Contribution

= \$52,366.00

Ending Balance \$748.50

Deferred Maintenance Fund ~ 14

Revenue:

\$ 13.59

Less

Expenses

\$ 00.00

Net:

Incr. (Decr.) \$ 13.59

Ending Balance \$5,341.31

Ending Fund Balances All Funds = \$1,301,826.38

Summary of Ending Fund Balances Assignments

- Assignments = \$233,050
 - Cash Flow
 - Deferred Maintenance Projects
 - Bus Aides

- Commitments = \$193,000
 - Reinstatement of 9.5 hours in Aide time
 - Transportation Program: salary/benefits and maintenance costs
 - Bayside Phone system replacement
- Reserve = \$577,806
 - Board Approved Reserve for Economic Uncertainties