





# Sausalito Marin City School District Board of Education

Local Control and Accountability Plan Workshop

April 2, 2016

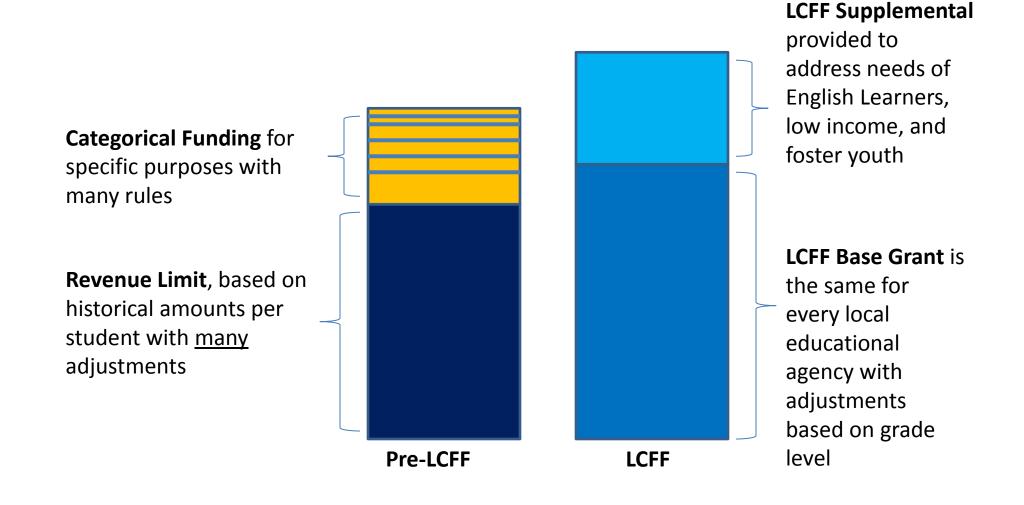


## Goals for Today's Workshop

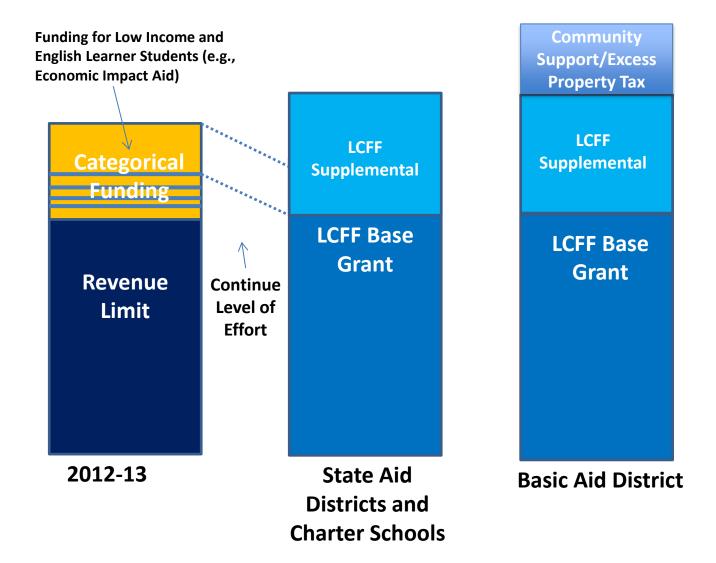
- Provide an opportunity to learn about current state requirements for the district's Local Control and Accountability Plan and budget
- Explore needs and input from recent stakeholder input session
- Engage in discussion regarding goals and expectations



# Changes Made by the Local Control Funding Formula



# LCFF Funding by District Type



# Reforming Education Finance and Accountability





#### LCFF State Priorities and Related Data Elements

#### **Pupil Achievement**

- » Performance on statewide standardized tests.
- » Score on Academic Performance Index.
- » Share of pupils that meet the requirements for entrance to the University of California and the California State University or complete career technical education sequences or programs.
- » Share of English learners that become English proficient.
- » English learner reclassification rate.
- » Share of pupils that pass Advanced Placement exams with 3 or higher.
- » Share of pupils determined prepared for college by the Early Assessment Program.

#### **Pupil Engagement**

- » School attendance rates.
- » Chronic absenteeism rates.
- » Middle school dropout rates.
- » High school dropout rates.
- » High school graduation rates.

#### **Other Pupil Outcomes**

» Other indicators of pupil performance in required areas of study.

#### **School Climate**

- » Pupil suspension rates.
- » Pupil expulsion rates.
- » Other local measures.

#### Parental Involvement

- » Efforts to seek parent input.
- » Promotion of parental participation.

#### **Basic Services**

- » Rate of teachers appropriately assigned and fully credentialed.
- » Pupil access to standards-aligned instructional materials.
- » Facilities maintained in good repair.

#### **Implementation of State Standards**

» Implementation of State Board of Education-adopted academic content and performance standards for all pupils, including English learners.

#### **Course Access**

» Pupils access and enrollment in all required areas of study.









# LCFF Responsibilities of the Governing Board and County Office of Education

#### Governing Board:

- Adopt Local Control and Accountability Plan and Budget for upcoming fiscal year that provides details for three-year period
  - Assess and respond to locally identified needs related to state and local priorities
  - > Capture in the LCAP and budget goals, actions/services, and outcomes to address identified needs
  - > Public input and stakeholder engagement
  - > At least two public hearings

#### County Office of Education:

- Review LCAP and budget against state requirements
  - > Sufficient resources, proper use of state template, and consistent with spending regulations
- Approve LCAP and budgets that meet minimum standard
- If needed and/or requested, provide assistance and support



# Responsibilities for Sausalito-Marin City Governing Board

# Sausalito-Marin City Governing Board

Adopt Local Control and Accountability Plan and related budget for programs and operations at

Bayside MLK Jr.

**Academy** 



Sausalito

Marin City

School District

Authorizer of Willow Creek
Academy

Based on current
agreements
provide facilities,
program support,
and excess
property taxes

#### **Willow Creek Board of Directors**

Develops and adopts charter and LCAP for Willow Creek Academy





# Responsibilities for Sausalito-Marin City Governing Board

Sausalito-Marin City Governing
Board

This process is focused on assisting the Sausalito-Marin City School District to develop:
Local Control Accountability Plan and related budget for period from 2016-17 through 2018-19

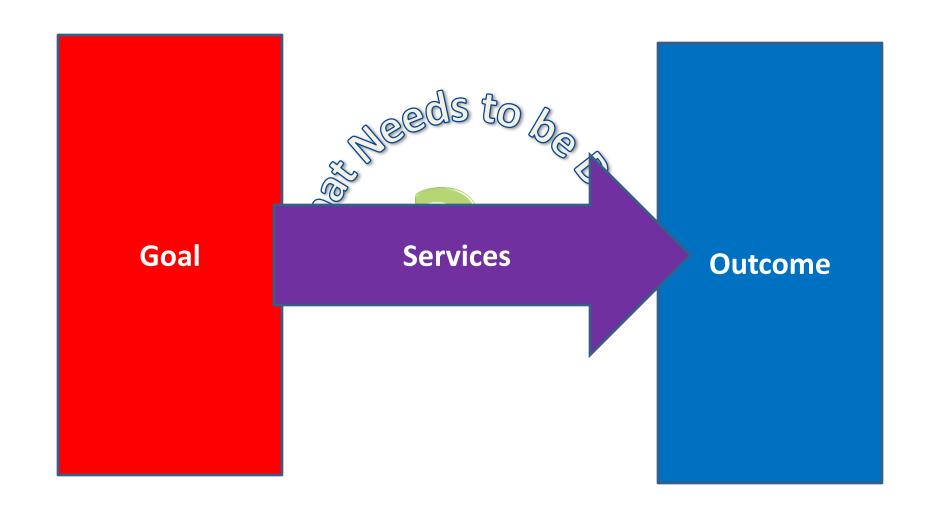




Taking into
account current
agreements to
provide facilities,
program support,
and excess
property taxes



# Local Control and Accountability Plan



## Budget Overview – Budget Factors

#### **Combined General Fund**

#### Revenue

- Average Daily Attendance projection is flat
- Unduplicated student projection is flat
- 2% increase in property tax

#### Contributions

• 3% increase to special education, routine restricted maintenance

#### Expenditures

- Certificated step/column and classified step increases are offset by staff reductions
- Employer retirement contributions continue to increase
- Reduction in other outgo
- Increased in cost of certificate of participation repayment

			2015-16	2016-17	2017-18
Revenue					
LCFF/Revenue Limit			4,220,651	4,267,334	4,308,290
Federal			342,406	332,199	322,297
Other State			267,908	139,809	127,338
Other Local			572,570	563,253	537,720
Contributions			0	0	0
Total			5,403,535	5,302,595	5,295,645
Expenditures					
Certificated Salaries		1,613,880	1,577,688	1,559,471	
Classified Salaries			896,040	870,385	882,571
Benefits			760,787	778,853	814,513
Materials and Supplies		196,777	177,858	166,858	
Service and Other operating		1,301,878	1,125,980	1,107,829	
Capital			0	0	0
Other Outgo			591,126	505,804	490,804
Indirect Costs		0	0	0	
Transfers Out		350,565	330,565	330,565	
Total			5,711,053	5,367,133	5,352,611
Net Increases/Decrease		-307,518	-64,538	-56,966	
Beginning Balance			1,687,652	1,380,134	1,315,596



Source: Sausalito Marin City Elementary 2015-16 2<sup>nd</sup> Interim Report

# **Expenditure Type by Category**

**Expenditure Type by Category** 2015-16 2nd Interim Report

Bayside/MLK

**Special Education** 

District Office

Operations

Other Financing

After School Program

\$ 2,314,337

\$ 1,654,428

724,245

582,050

311,759

124,234

Total | \$5,711,053

Source: District 2<sup>nd</sup> Interim Presentation

Current **Obligations** 

\$ 1,654,428

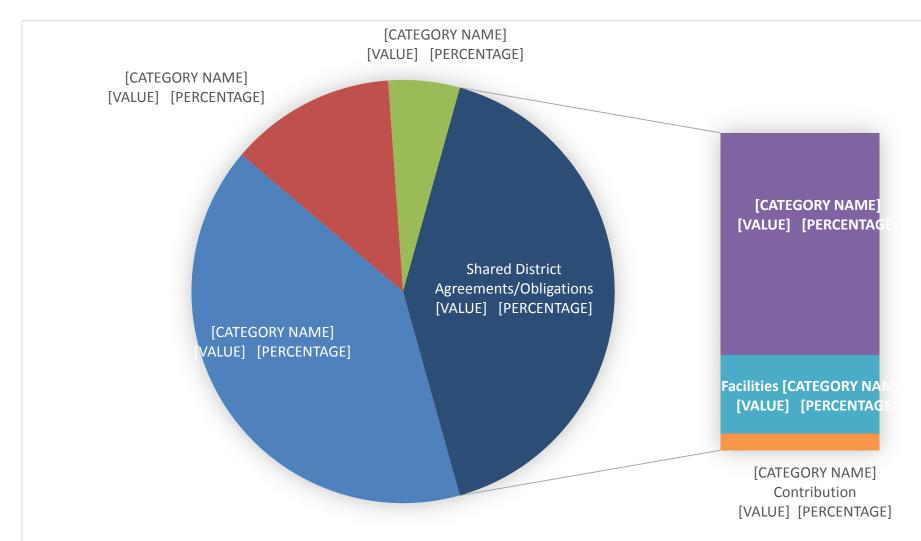
396,001

124,234

\$ 2,174,663



# Expenditure Type by Category-2<sup>nd</sup> Interim Report





## Student, Parent, and Community Input

- March 29<sup>th</sup> students, parents, staff, and community partners came together to share input
  - Outcome areas/themes
  - > Safe and positive school climate
  - Positive relationships between students and teachers
  - > Options to choose careers
  - > College readiness
  - Making learning engaging
- Future opportunities
  - April 17 and May 18







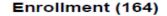
# Local Control Funding Formula (LCFF) State Priorities Snapshot 2014-15 Reporting Sausalito Marin City

Address: 200 Phillips Dr., Sausalito, CA 94965

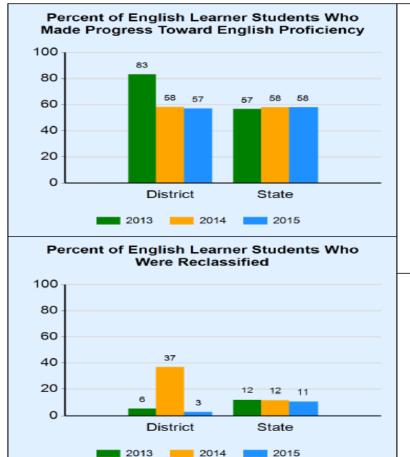
Grades Offered: K-8

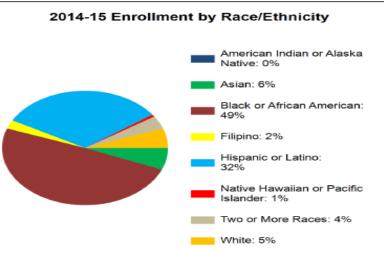
County-District-School Code: 21-65474-0000000

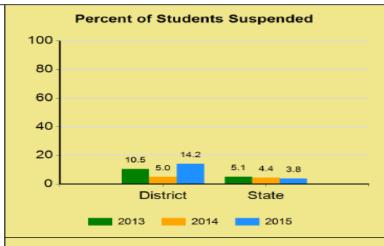
#### **Student Achievement**



#### District Climate





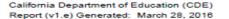


#### 2014-15 Enrollment by Program Eligibility

English Learner (EL)	46 (28%)
Socioeconomically Disadvantaged (SED)	138 (84%)
Students With Disabilities (SWD)	38 (23%)
Foster Youth (FY)	1 (1%)

Percent of Students Expelled					
Level	2013	2014	2015		

Level	2013	2014	2015
District	0.21%	0.00%	0.00%
State	0.13%	0.10%	0.09%





### 2015-16 Local Control and Accountability Plan Goals

**Goal 1-**Our students will have appropriate and varied communication and language skills. Student all be able to read at the 3rd grade level when they are in 3rd grade.

**Goal 2-** Increase student proficiency in math as measured by SIBA, Expressions, MDTP and SBAC. The District's goal is to have all 8th graders doing Allegra level math.

Goal 3- Increase parent involvement during the school day and at school events

**Goal 4-** Increase student attendance rates

Goal 5- Parents and students will feel safe at and connected to the school

**Goal 6-** All students will have access to courses taught by appropriately credentialed - high quality instructors using relevant high quality measures.



# Defining Goals for the LCAP



